Supplementary Table 1. Neuropsychiatric symptoms included in the GENFI Symptom Scales in the History assessment. Scoring of each symptom is on a scale similar to the CDR i.e. 0 (absent), 0.5 (very mild/questionable), 1 (mild), 2 (moderate), and 3 (severe).

		Questionable/	Mild	Moderate	Severe
		Very mild	MIIQ	iwodel ate	Severe
0	Neuropsychiatric	Questionable neuropsychiatric symptoms.	Mild but definite	Moderate neuropsychiatric	Severe neuropsychiatric symptoms.
			neuropsychiatric symptoms.	symptoms.	
1	Visual hallucinations	Some hallucinations may have occurred	Hallucinations are present but	Hallucinations are distressing	Hallucinations are very disruptive
	Sees things that are not there	but are of questionable significance	harmless and cause little	and are disruptive to the	and a major source of behavioural
			distress for the patient.	patient.	disturbance. PRN medications may
					be required to control them.
2	Auditory hallucinations	Some hallucinations may have occurred	Hallucinations are present but	Hallucinations are distressing	Hallucinations are very disruptive
	Hears voices	but are of questionable significance.	harmless and cause little	and are disruptive to the	and a major source of behavioural
			distress for the patient.	patient.	disturbance. PRN medications may
					be required to control them.
3	Tactile hallucinations	Some hallucinations may have occurred	Hallucinations are present but	Hallucinations are distressing	Hallucinations are very disruptive
	Feels things that are not there	but are of questionable significance.	harmless and cause little	and are disruptive to the	and a major source of behavioural
			distress for the patient.	patient.	disturbance. PRN medications may
					be required to control them.
4	Delusions	Some delusions may have occurred but	Delusions present but seem	Delusions are distressing and	Delusions are very disruptive and
	Paranoia, fear of harm, fear of theft, fear of abandonment,	are of questionable significance.	harmless and produce little	disruptive.	are a major source of behavioural
	delusional misidentification		distress in the patient.		disruption. If PRN medications are
					prescribed, their use signals marked
					severity.
5	Depression	Some features of depression may be	Depression is distressing but	Depression is distressing;	Depression is very distressing and a
	Low mood, tearful, talks about deserving punishment, talks	present but are not distressing.	usually responds to	depressive symptoms are	major source of suffering for the
	about dying		redirection or reassurance.	spontaneously voiced by the	patient.
				patient and difficult to	
				alleviate.	
6	Anxiety	Some features of anxiety may be present	Anxiety is distressing but	Anxiety is distressing, anxiety	Anxiety is very distressing and a
	Feels shaky or tense, worried about planned events, phobic	but are not distressing.	usually responds to	symptoms are spontaneously	major source of suffering for the
	avoidance, separation anxiety		redirection or reassurance.	voiced by the patient and	patient.
				difficult to alleviate.	

7	Irritability/Lability	Some irritable or labile behaviour may	Irritability or lability is notable	Irritability and lability are very	Irritability and lability are very
	Bad temper, rapid changes in mood, sudden flashes of anger,	have occurred but of questionable	but usually responds to	evident and difficult to	evident; they usually fail to respond
	impatient, argumentative	significance.	redirection or reassurance.	overcome by the caregiver.	to any intervention by the caregiver,
					and they are a major source of
					distress.
8	Agitation/Aggression	Some agitated or aggressive behaviour	Agitation is disruptive but can	Agitation is disruptive and	Agitation is very disruptive and a
	Stubborn, unco-operative, hard to handle, slams doors, throws	may have occurred but of questionable	be managed by redirection or	difficult to redirect or control.	major source of difficulty; there may
	things, hits or harms others	significance.	reassurance.		be a threat of personal harm.
9	Euphoria/Elation	Some euphoria or elated behaviour may	Elation is notable to friends	Elation is notably abnormal,	Elation is very pronounced.
	Feels too good or too happy, grandiose, childish behaviour	have occurred but of questionable	and family but is not	and disruptive.	
	φ <sub>γ</sub> , σ	significance.	disruptive.		
10	Aberrant motor behaviour	Some aberrant motor behaviour may	Abnormal motor activity is	Abnormal motor activity is	Abnormal motor activity is evident,
	Paces without purpose, repeatedly dresses or undresses,	have occurred but of questionable	notable but produces little	very evident; can be	usually fails to respond to any
	excessively fidgety	significance.	interference with daily	overcome by the caregiver.	intervention by the caregiver and is a
	, , ,		routines.		major source of distress.
11	Hypersexuality	Some unusual or excessive sexual	Sexual behaviour is disruptive	Sexual behaviour is disruptive	Sexual behaviour is very disruptive
	Unusual or excessive sexual behaviour	behaviour may have occurred but of	but can be managed by	and difficult to redirect or	and a major source of difficulty.
		questionable significance.	redirection or reassurance.	control.	
12	Hyperreligiosity	Possible increased or unusual religious	Increased or unusual religious	Increased or unusual religious	Increased or unusual religious
	Increased or unusual religious experiences or feelings	experiences may have occurred but are of	experiences are present but	experiences may be	experiences are very disruptive and
	, ,	questionable significance.	seem harmless and produce	distressing and disruptive.	are a major source of behavioural
			little distress in the patient.		disruption.
13	Impaired sleep	Possible impaired sleep but of	Sleep is notably impaired but	Sleep very impaired during	Extremely poor sleep; may be
	Difficulty sleeping at night, excessive sleep during the day	questionable significance.	produces little interference	the night and may sleep	distressed during the night; partner's
			with daily routines (minimal	regularly the day.	sleep markedly disturbed.
			daytime sleepiness).		
14	Altered sense of humour	Sense of humour possibly altered but of	Mild but definite change in	Sense of humour completely	Complete loss of sense of humour.
	Change in sense of humour, finds things funny which others	questionable significance.	sense of humour. May finds	different from previously (e.g.	
	don't		things funny which others	may prefer more physical or	
			don't.	'slapstick' humour)	

Supplementary Table 2. Severity of neuropsychiatric symptoms in controls and mutation carriers. Scores are shown as mean (standard deviation). Bold items are significantly different to controls using linear regression (p < 0.05). Other differences are shown as asignificantly impaired compared to GRN, bsignificantly impaired compared to MAPT and csignificantly impaired compared to C9orf72 using logistic regression (p < 0.05).

	Controls -		All mutation carriers					C9orf72				GRN					MAPT									
			CDR 0		CDR 0.5		CDR 1+		CDR 0		CDR 0.5		CDR 1+		CDR 0		CDR 0.5		CDR 1+		CDR 0		CDR 0.5		CDR 1+	
Visual hallucinations	0.00	(0.03)	0.01	(0.12)	0.04	(0.15)	0.17	(0.47)	0.02	(0.19)	0.04	(0.18)	0.26	(0.58) <sup>a</sup>	0.00	(0.00)	0.03	(0.12)	0.10	(0.36)	0.00	(0.00)	0.04	(0.13)	0.06	(0.22)
Auditory hallucinations	0.01	(0.12)	0.00	(0.06)	0.00	(0.00)	0.17	(0.53)	0.01	(0.09)	0.00	(0.00)	0.31	(0.71)	0.00	(0.00)	0.00	(0.00)	0.06	(0.21)	0.00	(0.00)	0.00	(0.00)	0.00	(0.00)
Tactile hallucinations	0.00	(0.00)	0.00	(0.03)	0.01	(0.08)	0.07	(0.38)	0.00	(0.05)	0.03	(0.11)	0.14	(0.53)	0.00	(0.00)	0.00	(0.00)	0.00	(0.00)	0.00	(0.00)	0.00	(0.00)	0.02	(0.10)
Delusions	0.01	(0.07)	0.01	(0.07)	0.01	(0.06)	0.32	(0.65)	0.00	(0.05)	0.00	(0.00)	0.51	(0.81)ab	0.00	(0.00)	0.00	(0.00)	0.13	(0.36)	0.02	(0.14)	0.04	(0.13)	0.16	(0.47)
Depression	0.12	(0.39)	0.09	(0.33)	0.30	(0.52)	0.48	(0.73)	0.09	(0.33)	0.26	(0.58)	0.53	(0.81)	0.07	(0.27)	0.29	(0.38)	0.45	(0.64)	0.14	(0.44)	0.43	(0.62)	0.40	(0.68)
Anxiety	0.15	(0.42)	0.10	(0.35)	0.33	(0.47)	0.57	(0.73)	0.08	(0.32)	0.30	(0.48)	0.62	(0.78)	0.12	(0.41)	0.34	(0.49)	0.49	(0.67)	0.08	(0.26)	0.39	(0.45)	0.58	(0.75)
Irritability/lability	0.09	(0.30)	0.03	(0.13)	0.21	(0.42)	0.60	(0.79)	0.03	(0.11)	0.23	(0.42)	0.71	(0.84)	0.02	(0.12)	0.19	(0.44)	0.42	(0.68)	0.04	(0.17)	0.18	(0.37)	0.68	(0.83)
Agitation/aggression	0.02	(0.17)	0.01	(0.06)	0.07	(0.20)	0.31	(0.55)	0.01	(0.07)	0.08	(0.25)	0.37	(0.61)	0.00	(0.04)	0.08	(0.19)	0.18	(0.34)	0.01	(0.07)	0.00	(0.00)	0.42	(0.67)
Euphoria/elation	0.00	(0.03)	0.01	(0.05)	0.04	(0.18)	0.34	(0.66)	0.01	(80.0)	0.04	(0.18)	0.42	(0.76)	0.00	(0.00)	0.03	(0.18)	0.17	(0.39)	0.00	(0.00)	0.07	(0.18)	0.44	(0.75)
Aberrant motor behaviour	0.01	(0.07)	0.00	(0.06)	0.03	(0.12)	0.51	(0.84)	0.00	(0.00)	0.03	(0.11)	0.60	(0.92)	0.00	(0.00)	0.05	(0.15)	0.35	(0.68)	0.02	(0.14)	0.00	(0.00)	0.56	(0.89)
Hypersexuality	0.00	(0.03)	0.00	(0.00)	0.02	(0.09)	0.21	(0.57)	0.00	(0.00)	0.04	(0.14)	0.24	(0.59)	0.00	(0.00)	0.00	(0.00)	0.13	(0.43)	0.00	(0.00)	0.00	(0.00)	0.26	(0.72)
Hyperreligiosity	0.00	(0.00)	0.00	(0.03)	0.01	(80.0)	0.14	(0.52)	0.00	(0.00)	0.00	(0.00)	0.18	(0.60)	0.00	(0.04)	0.03	(0.12)	0.05	(0.20)	0.00	(0.00)	0.00	(0.00)	0.24	(0.71)
Impaired sleep	0.13	(0.40)	0.06	(0.27)	0.25	(0.49)	0.55	(0.76)	0.02	(0.12)	0.24	(0.47)	0.69	(0.87)	0.07	(0.29)	0.31	(0.57)	0.38	(0.57)	0.12	(0.43)	0.14	(0.31)	0.48	(0.70)
Altered sense of humour	0.00	(0.04)	0.00	(0.03)	0.03	(0.14)	0.60	(0.84)	0.00	(0.00)	0.05	(0.20)	0.52	(0.79)	0.00	(0.04)	0.02	(0.09)	0.47	(0.70)	0.00	(0.00)	0.00	(0.00)	1.12	(1.07) <sup>ac</sup>

Supplementary Table 3. Principal component analysis of (a) neuropsychiatric symptoms and (b) combined neuropsychiatric and behavioural symptoms in *C9orf72*, *GRN* and *MAPT* mutation carriers. As there were no observations for tactile hallucination in the *GRN* group, and for auditory hallucinations in the *MAPT* group these variables were excluded from the PCA in these groups.

(a)

		C90	rf72			GRN		MAPT				
Component	1	2	3	4	1	2	3	1	2	3	4	
Visual hallucinations	0.00	0.89	0.27	0.00	0.49	0.71	0.00	0.76	-0.39	-0.49	-0.13	
Auditory hallucinations	0.22	0.86	0.26	0.00	0.23	0.84	0.33	-	-	-	-	
Tactile hallucinations	0.33	0.17	0.42	-0.81	-	-	-	-0.37	0.74	-0.43	-0.36	
Delusions	0.41	0.74	0.33	0.00	0.76	0.25	0.18	0.00	0.00	0.85	0.27	
Depression	0.00	0.20	0.83	-0.14	0.14	0.34	0.78	0.27	0.00	0.25	0.82	
Anxiety	0.13	0.41	0.72	0.00	0.26	0.12	0.85	0.32	0.57	0.00	0.50	
Irritability/lability	0.62	0.00	0.65	0.15	0.74	0.21	0.49	0.00	0.84	0.20	0.31	
Agitation/aggression	0.66	0.00	0.61	0.14	0.85	0.16	0.35	0.56	0.68	-0.10	0.00	
Euphoria/elation	0.84	0.23	0.17	0.00	0.69	0.58	0.00	0.21	0.21	0.87	0.00	
Aberrant motor behaviour	0.68	0.55	0.00	0.00	0.69	0.40	0.21	0.88	0.14	0.18	0.25	
Hypersexuality	0.76	0.11	0.18	-0.26	0.59	0.68	0.34	0.00	0.80	0.46	0.00	
Hyperreligiosity	0.20	0.46	0.17	0.83	0.00	0.66	0.50	0.76	0.00	0.52	-0.18	
Impaired sleep	0.32	0.39	0.69	0.00	0.34	0.16	0.72	-0.22	0.00	0.11	0.88	
Altered sense of humour	0.76	0.49	0.00	0.27	0.39	0.76	0.20	0.58	0.18	0.61	0.33	
Cumulative variance	0.26	0.50	0.71	0.82	0.29	0.56	0.77	0.23	0.45	0.68	0.85	

(b)

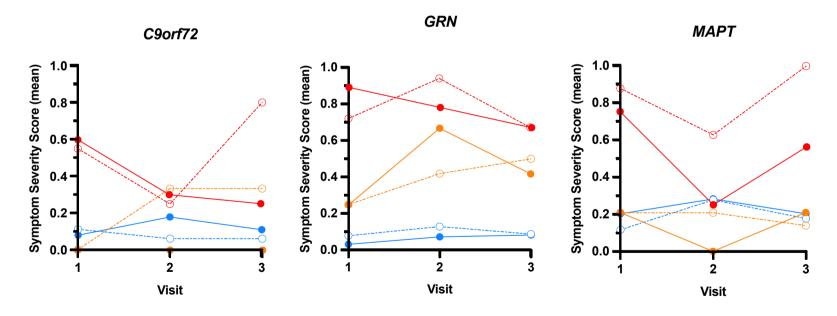
	C9orf72					G	RN		MAPT				
Component	1	2	3	4	1	2	3	4	1	2	3	4	
Visual hallucinations	0.25	0.86	0.26	0.11	0.38	0.78	0.00	0.11	0.43	-0.26	-0.13	-0.84	
Auditory hallucinations	0.41	0.81	0.22	0.10	0.25	0.74	0.30	0.50	-	-	-	-	
Tactile hallucinations	0.32	0.15	0.42	-0.81	-	-	-	-	-0.42	0.85	-0.27	0.00	
Delusions	0.47	0.66	0.35	0.00	0.68	0.29	0.32	-0.13	0.43	-0.11	0.22	0.71	
Depression	0.00	0.22	0.83	-0.11	0.00	0.33	0.75	0.35	0.25	-0.13	0.83	0.00	
Anxiety	0.16	0.40	0.72	0.00	0.15	0.00	0.86	0.19	0.22	0.45	0.62	0.00	
Irritability/lability	0.61	0.00	0.65	0.00	0.45	0.41	0.67	-0.14	0.17	0.74	0.41	0.28	
Agitation/aggression	0.67	-0.13	0.61	0.00	0.55	0.39	0.57	-0.27	0.54	0.69	0.00	-0.29	
Euphoria/elation	0.82	0.00	0.20	-0.15	0.53	0.72	0.23	0.00	0.63	0.00	0.11	0.65	
Aberrant motor behaviour	0.73	0.42	0.12	0.00	0.75	0.26	0.29	0.00	0.83	0.00	0.27	-0.28	
Hypersexuality	0.70	0.00	0.23	-0.30	0.53	0.61	0.41	0.25	0.33	0.67	0.00	0.47	
Hyperreligiosity	0.33	0.39	0.17	0.83	0.31	0.14	0.35	0.72	0.79	0.00	-0.11	0.00	
Impaired sleep	0.32	0.33	0.70	0.00	0.41	0.00	0.69	0.20	0.00	0.00	0.82	0.25	
Altered sense of humour	0.81	0.34	0.00	0.20	0.62	0.48	0.14	0.44	0.87	0.00	0.31	0.24	
Disinhibition	0.79	0.37	0.27	-0.14	0.70	0.52	0.20	0.00	0.73	0.62	0.00	0.13	
Apathy	0.74	0.37	0.38	0.11	0.80	0.25	0.19	0.35	0.86	0.00	0.25	0.00	
Loss of sympathy/empathy	0.75	0.41	0.31	0.16	0.83	0.37	0.15	0.23	0.77	0.45	0.00	0.00	
Ritualistic/compulsive behaviour	0.79	0.30	0.22	0.00	0.72	0.28	0.31	0.30	0.68	0.56	0.14	0.14	
Hyperorality and appetite changes	0.83	0.38	0.11	0.13	0.77	0.20	0.35	0.26	0.88	0.00	0.24	0.20	
Poor response to social/emotional cues	0.76	0.37	0.29	0.00	0.93	0.23	0.14	0.14	0.81	0.48	0.11	0.00	
Inappropriate trusting behaviour	0.81	0.33	0.15	0.00	0.80	0.36	0.16	0.17	0.90	0.12	0.10	0.13	
Cumulative variance	0.39	0.56	0.73	0.81	0.37	0.55	0.73	0.82	0.40	0.59	0.71	0.82	

## Supplementary Table 4. Methodology for calculating the Algorithm-based Behaviour Score.

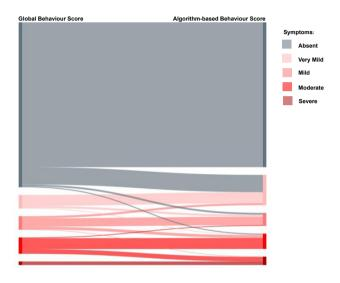
Individual scores	Overall score
All 0	0
Maximum 0.5	0.5
Maximum > 0.5:	
Maximum 1, all others 0	0.5
Maximum 2 or 3, all others 0	1
Maximum occurs once, another rating > 0	One level < maximum
Maximum occurs > once	Maximum score

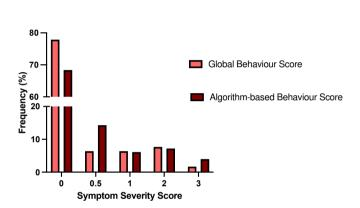
Supplementary Figure 1. Longitudinal change in severity of depression and anxiety in asymptomatic (CDR® plus NACC FTLD global score 0), prodromal (0.5) and symptomatic (≥1) *C9orf72*, *GRN* and *MAPT* mutation carriers. Solid lines represent depression severity scores and dotted lines represent anxiety severity scores.





Supplementary Figure 2. Comparison of Global Behaviour Score and newly designed Algorithm-based Behaviour Score. Individual (left panel) and group (right panel) comparisons are shown.





Supplementary Figure 3. Comparison of the standard CDR® plus NACC FTLD with a new CDR® plus NACC FTLD which adds in a new Neuropsychiatric Score and replaces the original NACC global Behaviour component with an algorithm-based Behaviour Score (CDR® plus NACC FTLD-N-B+) in genetic mutation carrier groups (*C9orf72*, *GRN* and *MAPT*) judged clinically to be symptomatic.

